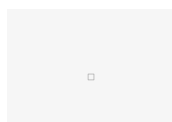


## Residential Parks > Ashwood Park



### ITEM


Item URL: <https://www.parkhomedirectory.co.uk/100497>



Item reference number #100497

### SITE OWNERS

Caddington Park  
Email: [info@tingdene.net](mailto:info@tingdene.net)  
Skimpot Lane, Luton, Bedfordshire, LU1 4AZ, England

### QUICK INFO

 BH & HPA member  
✓ NN8 4HB to nearest town

 Pet-friendly  
 Age restriction

### DETAILS

<b>item Type:</b>	For Sale
<b>Posted on :</b>	19/04/2021

### PARK INFORMATION

<b>Park name:</b>	Ashwood Park
<b>Region:</b>	North-West England
<b>Park phone number:</b>	01933 427811
<b>Park email:</b>	<a href="mailto:info@tingdene.net">info@tingdene.net</a>
<b>Park website:</b>	<a href="http://www.tingdene-parks.net">www.tingdene-parks.net</a>
<b>Name of the company owner:</b>	Tingdene Parks Ltd
<b>Park owner address line 1:</b>	Bradfield Road
<b>Park owner address line 2:</b>	

Finedone Road Industrial Estate, Wellingborough, Northamptonshire

**Residential Parks > Ashwood Park**

<b>Park owner postal code:</b>	NN8 4HB
<b>Number of residential plots:</b>	92
<b>NCC Member?:</b>	No

## Park description

This beautiful semi-retired and retired park for the over 45's is situated in the village of Wincham, and offers the attraction of rural living, yet is only 2m from the market town of Northwich. Easy access to the motorway system means that Manchester Airport is less than half an hours with North Wales reached comfortably in an hour. BH&HPA. Some Pets Allowed.

### PARK FACILITIES

<b>Disabled-friendly?:</b>	No
----------------------------	----

### OTHER INFORMATION

<b>Owner-occupied?:</b>	No
<b>Rentals:</b>	No
<b>Garages?:</b>	No
<b>Freehold park?:</b>	No
<b>On-site holiday caravans?:</b>	No
<b>Qualifying Residents' Association:</b>	No
<b>Gated community/CCTV?:</b>	No
<b>Resident manager/warden?:</b>	No
<b>On-plot parking?:</b>	No

### ITEM ADDRESS

[Chapel Street, Wincham, Northwich, Cheshire, CW9 6QY, England](#)