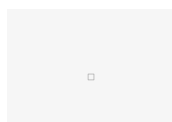


## Residential Parks &gt; Lodge Park



## ITEM



Item URL: <https://www.parkhomedirectory.co.uk/100560>


Item reference number #100560

## SITE OWNERS

Gawthorpe Edge Park  
Email: [info@resiparks.co.uk](mailto:info@resiparks.co.uk)  
Padiham Road, Burnley, Lancashire, BB12 6PA, England

## QUICK INFO

 BH & HPA member  
 Pet-friendly

 Disabled-friendly  
✓ PR3 1PH to nearest town

## DETAILS

<b>item Type:</b>	For Sale
<b>Posted on :</b>	19/04/2021

## PARK INFORMATION

<b>Park name:</b>	Lodge Park
<b>Region:</b>	North-West England
<b>Park phone number:</b>	01995 604975
<b>Park email:</b>	<a href="mailto:info@resiparks.co.uk">info@resiparks.co.uk</a>
<b>Park website:</b>	<a href="http://www.resiparks.co.uk">www.resiparks.co.uk</a>
<b>Name of the company owner:</b>	Residential Parks Ltd
<b>Park owner address line 1:</b>	The Office, Wyre Vale Park
<b>Park owner address line 2:</b>	A6 Cabus, Garstang, Lancashire
<b>Park owner postal code:</b>	PR3 1PH

## Residential Parks &gt; Lodge Park

Number of residential plots:	41
NCC Member?:	No

## Park description

Situated on Catterall Gates Lane, off B6460 in the village of Catterall (1m from the centre of Garstang, 12m from Preston, 12m from Lancaster and 15m from Blackpool). Lodge park is a privately owned residential park home development for the semi-retirement and retired. Close to all amenities. Golf course 1m. . Some Pets Allowed. GS.

### OTHER INFORMATION

Owner-occupied?:	No
Rentals:	No
Age restrictions:	No
Garages?:	No
Freehold park?:	No
On-site holiday caravans?:	No
Qualifying Residents' Association:	No
Gated community/CCTV?:	No
Resident manager/warden?:	No
On-plot parking?:	No

### ITEM ADDRESS

[Catterall Gates Lane, Catterall, Preston, Lancashire, PR3 1YJ, England](#)