

## Residential Parks > Longbeech Park (Mobile Home Park)



### ITEM



Item URL: <https://www.parkhomedirectory.co.uk/100702>


Item reference number #100702

### SITE OWNERS

Beckenham Park  
Email: [cheryl.smith@haulfryn.co.uk](mailto:cheryl.smith@haulfryn.co.uk)  
Otterham Quay Lane, Upchurch, Gillingham,  
Kent, ME8 7XF, England

### QUICK INFO

 BH & HPA member  
 Pet-friendly

 Disabled-friendly  
✓ 01753 861785 to nearest town

### DETAILS

**item Type:**

For Sale

**Posted on :**

19/04/2021

### PARK INFORMATION

**Park name:**

Longbeech Park (Mobile Home Park)

**Region:**

South-East England

**Park phone number:**

01233 713756

**Park fax:**

01634 231426

**Park email:**

[cheryl.smith@haulfryn.co.uk](mailto:cheryl.smith@haulfryn.co.uk)

**Park website:**

[www.haulfryn.co.uk](http://www.haulfryn.co.uk)

**Name of the company owner:**

Haulfryn Group Ltd

**Park owner address line 1:**

Willows Riverside Park

**Park owner address line 2:**

Maidenhead Road, Windsor, Berks

**Residential Parks > Longbeech Park (Mobile Home Park)**

<b>Park owner postal code:</b>	SL4 5TR
<b>Park owner phone number:</b>	01753 861785
<b>Number of residential plots:</b>	53
<b>NCC Member?:</b>	No

## Park description

Fr. Canterbury Cathedral and town nearby. Le Shuttle/Eurostar. Easy access to Kent coastal resorts. Local shops, PO and doctors? surgery within 2m. NPHC. NPHCa. GS.

### OTHER INFORMATION

<b>Owner-occupied?:</b>	No
<b>Rentals:</b>	No
<b>Age restrictions:</b>	No
<b>Garages?:</b>	No
<b>Freehold park?:</b>	No
<b>On-site holiday caravans?:</b>	No
<b>Qualifying Residents' Association:</b>	No
<b>Gated community/CCTV?:</b>	No
<b>Resident manager/warden?:</b>	No
<b>On-plot parking?:</b>	No

### ITEM ADDRESS

[Canterbury Road, Charing, Ashford, Kent, TN27 0HA, England](#)